
The Maxtor XT-1000 Family

65, 105 and 140-megabyte 51/4-inch fixed disk drives.



This rcliable family of high performance Winchester disk drives not only provides OEMs with a low cost, high capacity and high performance upgrade from mini-floppy disk or other lower-capacity Winchester based systems, it also offers significant size and cost reduction opportunities for existing systems based on larger sized, high capacity drives.

The XT-1000™ family's high capacity, high performance and low cost are made possible through innovative applications of currently available technologies.

The unique, space-saving spindle motor inside the disk hub allows a deeper base casting than conventional drives thereby increasing the number of disks in the drive.

The use of ferrite recording heads with 3380 Whitney type sliders and flexures permit high density recording with greater stability and margins than with conventional Winchester recording heads.

In addition, the Whitney type head sliders and flexures allow a closer spacing between disks, thereby allowing an increased number of disks per drive.

The innovative MAXTORQ™ rotary voice coil actuator coupled with a conventional closed loop, track following servo system delivers an average access time of less than 30mscc, while power consumption and size are kept to a minimum.

All drive electronics are contained on one MAXPAK™ printed circuit board through advanced circuit design and the use of miniature surface-mounted circuit components.

Interface, power supply and mounting requirements are fully compatible with the industry standard ST506/412 interface.

Drive control and data signals use the same pin assignments as the ST506/4l2 and other lower capacity drives, permitting daisy-chaining of multiple drives.

Key Features

- 65, 105 and 140 megabyte (unformatted) storage capacities.
- Full interface, format and power supply compatibility with the industry standard ST506/412 fixed disk drives.
- Physical dimensions and mounting holes identical to those of the ST506/412 and standard 5¹/₄-inch floppy disk drives.
- Industry standard ST506/412 transfer rate of 5.0 megabits/second.
- Proven ferrite recording heads with Whitney head slider and flexure technology.
- Innovative MAXTORQ rotary voice coil actuator with a dedicated, closed loop, track following servo system.
- Faster access times than stepper motor drives.

- Dedicated head landing and shipping zone.
- Automatic actuator lock.
- Space saving miniature surfacemounted circuit components allow a single MAXPAK printed circuit board for improved reliability.
- Advanced 3380 Whitney type head sliders and flexures provide improved acrodynamic stability, superior head/ disk compliance and higher signal-tonoise ratios than Winchester sliders and flexures.
- Space-saving, brushless DC spindle motor inside disk hub.
- Microprocessor control of spindle motor for precise speed control (±0.1%) under all load conditions.
- Dynamic braking during power-down cycle.



The Maxtor XT-1000 Family

Recording Media

- Metallie film plated on a 130 mm diameter aluminum substrate.
- 9.57 megabytes of data per disk surface.
- 918 tracks per disk surface.

Read/Write Heads

- Whitney type (IBM 3380) ferrite heads.
- Low mass/low load force.
- Reliable eontaet start/stop.
- Dedicated landing/shipping zone at power off.

Air Filtration System

- Disks, heads and actuator fully sealed in elean air ehamber.
- Recirculation air system with absolute filter.
- Absolute breather air filter permits pressure equalization with ambient air without contamination.

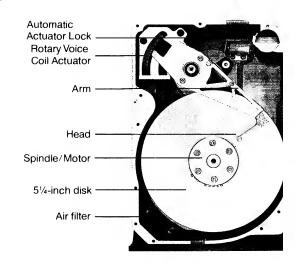
Rotary Voice Coil Actuator

■ Highly efficient rotary voice coil actuator allows for low power consumption.

- Average access time several times faster than stepper motor drives.
- Simple, reliable construction:
- —Two-bearing structures
- -Low-eost magnet assembly
- -Highly efficient coil configuration
- Pre-programmed aeeeleration profile allows high performance for all length seeks.
- Statically balanced structure for high mechanical stability and maximum vibration resistance.
- Fully-automatie, positive actuator latch.

Closed Loop Track Following Servo System

- Provides precise thermal eompensation and "on-track" stability.
- "Index" and "Track Zero" indicators recorded on the servo track eliminate the need for transducers and their adjustments.
- New high-volume servo track-writing techniques maximize manufacturability and repeatability.



SPECIFICATIONS

Performance Specifications

	XT-1065	XT-1105	XT-1140
Capacity, unformatted			
Per drive (MB)	66.99	105.27	14 3 .55
Per Surface (MB)	9.57	9.57	9.57
Per Traek (Bytes)	10,416	10,416	10,416
Capacity, formatted**		•	,
Per drive (MB)	52.6	82.7	112.8
Per surfaee (MB)	7.5	7.5	7.5
Per track (Bytes)	8192	8192	8192
Per sector (Bytes)	256	256	256
Seetors/traek	32	32	32
Transfer rate, Mbits/see		 5.0	
Aecess Time, msee			
Average*	******	30	
Traek-to-traek*		5	
Maximum*		48	

Functional Specifications

Rotational Speed (rpm)	-	3600	
Average latency (ms)		8.33	
Recording density (bpi)		 9875	·
Flux density (fci)		9875—	
Traek density (tpi)		980	
Cylinders		918	
Tracks	6426	10,098	13,770
Sectors**	205,632	323,136	440,640
Data heads	7	11	15
Servo heads	l	1	l
Disks	4	6	8

^{*}Includes settling

Physical Specifications

Environmental limits (operating)
Ambient temperature = 40° to 122° F
(4° to 50° C)

Relative humidity = 8% to 95% non-eondensing

Maximum wet bulb = 78.8° F (26° C) DC voltage requirements

+12 VDC \pm 5% 1.4A typical, 4.5A maximum (at power-on)

+5 VDC ± 5% 1.7Å typical, 1.9Å maximum

Meehanical dimensions

Height = 3.25 in. (82.55 mm) Width = 5.75 in. (146.05 mm)

Depth = 8.00 in. (203.20 mm) Weight = 6.3 lbs. (2.8 Kg)

Heat dissipation = 25 watts typical, 28 watts maximum

Reliability Specifications

MTBF: 11,000 POH, typical usage PM: not required

PM: not required MTTR: 30 minutes

Component design life: 5 years

Error Rates:

Soft read errors: 1 per 10¹⁰ bits read Hard read errors: 1 per 10¹² bits read

Seek errors: 1 per 10⁶ seeks




Maxtor Corporation 61 East Daggett Drive San Jose, CA 95134 408 942-1700 TELEX 171074

^{**}Formatted with ST506/412 compatible format (32 sectors/track)

The Maxtor XT-2000 Family

85, 140 and 190-megabyte 51/4-inch fixed disk drives.



This reliable family of high performance Winchester disk drives not only provides OEMs with a low cost, high capacity and high performance upgrade from mini-floppy disk or lower capacity Winchester based systems, it also offers significant size and cost reduction opportunities for existing systems based on larger sized, high capacity drives.

Maxtor's XT-2000™ family provides OEMs with even lower cost, higher capacity and higher performance upgrade opportunities than the XT-1000™ line.

Increased capacity, performance and low cost of the XT-2000 family is achieved through innovative applications of currently available technologies.

Using Whitney type sliders, the XT-2000 family of highly reliable Winchesters achieves a full 33% increase in storage capacity over the XT-1000 family.

A unique, space-saving spindle motor inside the disk hub allows a deeper base casting than conventional drives and thereby allows an increased number of disks in the drive.

The use of Whitney type head sliders and flexures allows high density recording with greater stability and margins than with conventional Winchester recording heads.

In addition, the Whitney type head sliders and flexures permit closer spacing

between disks, thereby allowing an increased number of disks per drive.

The innovative MAXTORQ™ rotary voice coil actuator coupled with a conventional closed loop, track following servo system delivers average access times of less than 30msec, while power consumption and size are kept to a minimum.

All drive electronics are contained on one MAXPAK™ printed circuit board through advanced circuit design and the use of miniature surface-mounted components.

Interface, power supply and mounting requirements are fully compatible with the industry standard ST506/412 interface.

Drive control and data signals use the same pin assignments as the ST506/412 and other lower capacity drives, thus allowing daisy-chaining of multiple drives.

Key Features

- 85, 140 and 190 megabyte (unformatted) storage capacities.
- Full interface, format and power supply compatibility with the industry standard ST506/412 fixed disk drives.
- Physical dimensions and mounting holes identical to those of the ST506/412 and standard 5¼-inch floppy disk drives.
- Lowest-cost, highest capacity 5¼-inch disk drives on the market utilizing a ST506/412 compatible interface.
- Industry standard ST506/412 transfer rate of 5.0 megabits/second.

- Proven recording heads utilizing Whitney head slider and flexure technology.
- Innovative MAXTORQ rotary voice coil actuator with a dedicated, closed loop, track following servo system.
- Faster access times than stepper motor drives.
- Dedicated head landing and shipping zone.
- Automatic actuator lock.
- Space-saving, miniature surfacemounted circuit components allow a single MAXPAK printed circuit board for improved reliability.
- Advanced 3380 Whitney type head sliders and flexures provide improved aerodynamic stability, superior head/ disk compliance and higher signal-tonoise ratios than Winchester sliders and flexures.
- Space-saving brushless DC spindle motor inside disk hub.
- Microprocessor controlled spindle motor for precise speed control (±0.1%) under all load conditions.
- Dynamic braking during power-down cycle.



The Maxtor XT-2000 Family

Recording Media

- Metallic film plated on a 130 mm diameter aluminum substrate.
- 12.75 megabytes of data per disk surface.
- 1224 tracks per disk surface.

Read/Write Heads

- Whitney type (IBM 3380) heads.
- Low mass/low load force.
- Reliable contact start/stop.
- Dedicated landing/shipping zone at power off.

Air Filtration System

- Disks, heads and actuator fully sealed in elean air chamber.
- Recirculation air system with absolute filter.
- Absolute breather air filter permits pressure equalization with ambient air without contamination.

Rotary Voice Coil Actuator

■ Highly efficient, rotary voice coil actuator allows for low power consumption.

- Average access time several times faster than stepper motor drives.
- Simple, reliable construction:
- -Two-bearing structures
- -Low cost magnet assembly
- —Highly efficient coil configuration
- Pre-programmed acceleration profile allows high performance for all length secks.
- Statically balanced structure for high mechanical stability and maximum vibration resistance.
- Fully automatic, positive actuator latch.

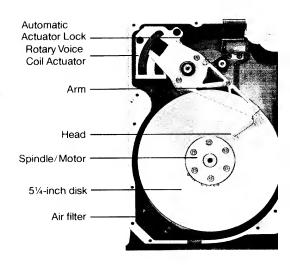
Closed Loop Track Following Servo System

- Provides precise thermal compensation and "on-track" stability.
- "Index" and "Track Zero" indicators recorded on the servo track eliminates the nccd for transducers and their adjustments.

YT_2140

■ New high-volume servo track-writing techniques maximize manufacturability and repeatability.

XT-2190



SPECIFICATIONS

Performance Specifications

	A 1-2000	A 1-2140	A 1-4170		
Capacity, unformatted					
Per drive (MB)	89.24	140.24	191.24		
Per surface (MB)	12.75	12.75	12.75		
Per track (Bytes)	10,416	10,416	10,416		
Capacity, formatted**					
Per drive (MB)	70.2	110.3	150.4		
Per surface (MB)	10.0	10.0	10.0		
Per track (Bytes)	8192	8192	8192		
Per sector (Bytes)	256	256	256		
Sectors/track	32	32	32		
Transfer rate, Mbits/sec		5.0			
Access Time, msec					
Average* '					
Track-to-track*		5			
Maximum*		52			
Functional Specifications					
Rotational Speed (rpm)		3600			
Average latency (ms)	-	8.33			
Recording density (bpi)		11,155			
Flux density (fci)		11 <i>.</i> 155			
Track density (tpi)		9 ⁸⁰			
Cylinders		1224			
Tracks	8568	13,464	18,360		
Sectors**	274,176	430,848	587,520		
Data heads	7	11	15		
Servo heads	1	ī	ĩ		
Disks	4	6	8		
*Includes settling **Formatted with ST50	6/412 compatible for	mat (32 sectors/track)			

VT_20025

Physical Specifications

Environmental limits (operating) Ambient temperature = 40° to 122° F (4° to 50° Č) Relative humidity = 8% to 95%non-condensing Maximum wet bulb = 78.8° F (26° C) DC voltage requirements + 12 VDC \pm 5% 1.4A typical, 4.5A maximum (at power-on) +5 VDC $\pm 5\%$ 1.7A typical, 1.9A maximum Mechanical dimensions Height = 3.25 in. (82.55 mm)Width = 5.75 in. (146.05 mm) Depth = 8.00 in. (203.20 mm)Weight $= 6.3 \, \text{lbs.} (2.8 \, \text{Kg})$

Reliability Specifications

Heat dissipation = 25 watts typical,

28 watts maximum

MTBF: 11,000 POH, typical usage PM: not required MTTR: 30 minutes Component design life: 5 years Error rates: Soft read errors: 1 per 10¹⁰ bits read


Hard read errors: Î per 1012 bits read Seek errors: 1 per 10⁶ seeks



Maxtor Corporation 61 East Daggett Drive San Jose, CA 95134 (408) 942-1700 TELEX 171074

The Maxtor XT-3000 Family

170 and 280-megabyte 51/4-inch fixed disk drives with embedded SCSI controller.



This reliable family of high capacity, high performance Winchester disk drives incorporates embedded SCSI controllers to provide OEMs with a truly intelligent peripheral family.

A SCSI controller is an integral part of the XT-3000 " family's disk drive electronics, eliminating the need for a separate disk drive controller, associated cables and power supply.

The XT-3000 family utilizes the Maxtor field-proven embedded spindle motor inside the disk hub, Whitney-type head sliders, and the innovative MAXTORQ™ rotary voice coil actuator.

All drive and controller electronics are contained on one MAXPAK™ printed circuit board. This is achieved through advanced circuit design and the use of miniature surface-mounted devices as well as proprietary VLSI components.

mounting requirements are fully compatible with all 5¹/₄-inch Winchester industry

Since the controller is embedded in the drive, the drive control and data signals use the same cabling as any andard SCSI controller. Drive interchangeability is assured by the use of the SCSI Common Command Set (CCS). Efficient, automatic error detection

The disk drive power supply and

standards.

and correction is accomplished by a powerful computer-generated 48-bit ECC code. Automatic retry on seek or read errors is provided for.

The XT-3000 family supports multiple host/multiple drives with disconnect/ reconnect and arbitration capability.

It also supports bus transfer rates up to 1.5 MByte/sec, plus an interleave of 1:1, utilizing a multi-ported, 8K ram buffer.

Sector size is selectable (256, 512, 1024, or 2048 Bytes per sector).

Key Features-Disk Drive

- 170, 280 megabyte (unformatted) storage capacities.
- Power supply requirements compatible with industry standard 51/4-inch fixed disk drives.
- Physical dimensions and mounting holes identical to 5¼-inch Winchester and floppy disk drive industry standards.
- Highest capacity SCSI 5¼-inch disk drives on the market.
- Proven recording technology utilizing Whitney-type head suspension and thin film media.
- Dedicated closed loop, track following servo system.
- Dedicated head landing and shipping

- Automatic actuator lock.
- High reliability achieved using a single MAXPAK printed circuit board with miniature surface-mounted circuit components.
- Microprocessor controlled spindle motor for precise speed control $(\pm 0.1\%)$ under all conditions.
- Dynamic braking during power-down

Key Features-Controller

- Standard SCSI controller cabling.
- SCSI Common Command Set (CCS).
- Automatic ECC code (48 bit) generation.
- Automatic retry on seek or read errors.
- Defect handling at sector level.
- Full Disconnect/Rcconnect and Arbitration capability.
- Bus transfer rates up to 1.5 MBytes/ second.
- Interleave of 1:1 supported.
- Selectable sector size (256, 512, 1024, or 2048 Bytes per sector).



The Maxtor XT-3000 Family

Recording Media

- Thin film media.
- 19.12 megabytes of data per disk surface.
- 1224 tracks per disk surface.

Read/Write Heads

- Whitney suspension heads.
- Dedicated landing/shipping zones.

Air Filtration Systems

- Disks, head and actuator fully sealed in HDA.
- Recirculation air system with absolute
- Absolute breather air filter permits pressure equalization with ambient air without contamination.

Rotary Voice Coil Actuator

- Highly efficient, rotary voice coil actuator allows for high performance, yet low power consumption.
- Simple, reliable construction: Two-bearing structure Low-cost magnetic assembly Highly efficient coil configuration
- Fully automatic, positive actuator latch.

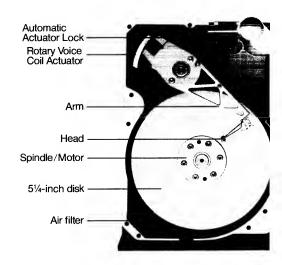
Closed Loop, Track Following Servo System

■ Provides precise thermal compensation and "on-track" stability.

SCSI Command Set

Test Unit Ready Start/Stop Unit Rezero Unit Send Diagnostic Request Sense Copy Read Capacity Format Unit Reassign Blocks Read (Extended) Write (Extended) Read Seek (Extended) Write Seek Write and Verify Inquiry Verify Mode Select Read Defect Data Write Data Buffer Reserve Unit Release Unit Read Data Buffer Mode Sense Read Long Write Long

VT 2000



SPECIFICATIONS

Performance Specifications

	X1-31/0		X 1-3280
Capacity, unformatted			
Per drive (MB)	172.12		286.86
Per surface (MB)	19.12		19.12
Per track (Bytes)	15,624		15,624
Transfer rate, Mbits/sec	/	 7.5	/
Seek time, msec, maximum			
Average*		 30	
Track-to-track*		 4	
Maximum*			
Functional Specifications			
Rotational speed (rpm)		3600	
Average latency (ms)		 8.33	
Recording density (bpi)		 16,732 	
Flux density (fci)			
Track density (tpi)		<u> — 1070 — </u>	
Cylinders		 1224 	
Data heads	9		15
Servo heads	l		1
Disks	5		8

^{*}Includes settling

Physical Specifications

Environmental limits (operating) Ambient temperature = 50° to 113° F (10° to 45° °C) Relative humidity = 8% to 95%

non-condensing DC power requirements

+ 12 VDC \pm 5% 1.57A typical 4.5A maximum (at power-on)

+5 VDC \pm 5% 1.7 typical 1.9 maximum

Mechanical dimensions

Height = 3.25 in. (82.55 mm) Width = 5.75 in. (146.05 mm)

Depth = 8.20 in. (208.28 mm)Weight = $6.3 \, \text{lbs.}$ (2.8 Kg)

Heat dissipation = 30 watts typical, 35 watts maximum

Reliability Specifications

MTBF: 16,000 POH, typical usage PM: not required

MTTR: 30 minutes

Component design life: 5 years Error rates:*

Soft read errors: 10 per 1011 bits read Hard read errors: 10 per 1013 bits read Seek errors: 10 per 10⁷ seeks

*Exclusive of ECC



150 River Oaks Parkway San Jose, CA 95134 (408) 942-1700 TELEX 171074 FAX (408) 433-0457

Preliminary Specifications subject to change without